Monday – go on Weebly or SeeSaw and get (print if you want) this week's lesson. (You already did that! This is your lesson!) Watch my video on SeeSaw with your child.

**Tuesday** - Attend our 15 minute Zoom meeting at 12:30 (I sent you the link and password last week and will again Tuesday morning) I cannot post that information or I would.

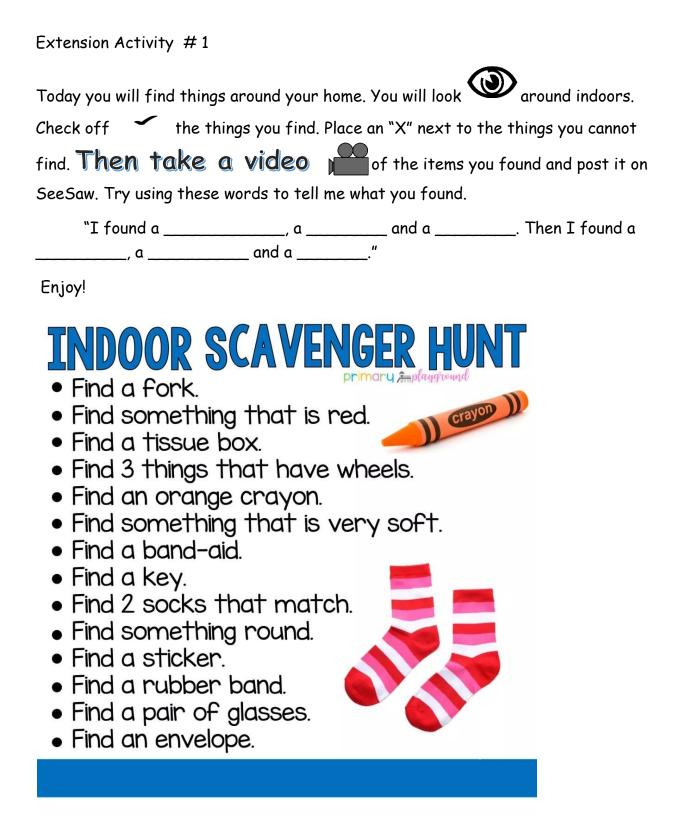
Wednesday - Complete "Extension Activity #1 (below) This is a scavenger Hunt and rereading our book from Tuesday. Please take a video of your child telling me what they found and add it to SeeSaw.

Here is the link to the book, "Helping My Mom"

https://www.uniteforliteracy.com/unite/family/book?BookId=81

**Thursday** - Complete "Extension Activity #2 (below). Once it is done, please take a picture of it and add it to *Mrs. Reid's ESL World* on SeeSaw.

**Friday** - Take a rest! You've earned it. If you want, play the Extra Fun game: Charades at the end of Extension Activity #2.



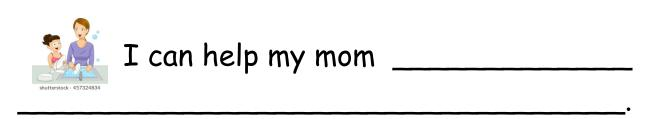
Then go to "Unite for Literacy" and reread the book "Helping My Mom" Here is the link. <u>https://www.uniteforliteracy.com/unite/family/book?BookId=81</u>

## Extension # 2

Word Bank



Look at the picture and finish the sentences below. You may print these or use a blank piece of paper.

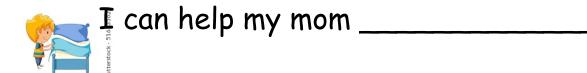




I can help my mom \_\_\_\_\_



I can help my mom \_\_\_\_\_



Great Job! Read your sentences with someone at home.

## Extra fun:

Cut out the pictures and words below and play a family game of charades. To play put the pictures and words in a bowl face down. Take turns picking one and acting it out (no talking!) while the rest of the family guesses what you are doing! Feel free to add some of your own pictures/activities!

